

Installation Instructions: LED Converter 06840

Important Information

We recommend that luminaires are installed by a qualified electrician ensuring the installation complies with current IEE wiring regulations BS7671:2018 & local building control.

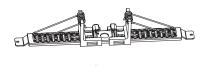
- All tests should be carried out in accordance to EN 50172:2004.
- · BELL will not accept responsibility for any claims arising from a poor installation.

This product may contain substances that can be hazardous to the environment if not disposed of properly. Electrical and electronic equipment should never be disposed of with general household waste but must be separated for its correct treatment and recovery. Where possible recycle your packaging.

▼CE

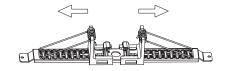
■ Surface Mounted Installation

Step 1



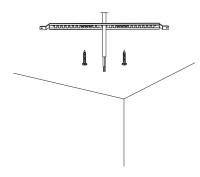
Take out the lamp and accessory pack from box.

Step 2



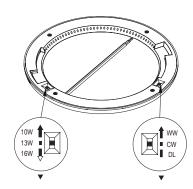
Slide the spring to the edge and remove them.

Step 3



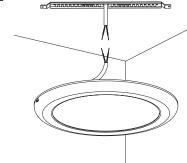
Knock-in the plastic anchor into ceiling, fix bracket with screw.

Step 4



Choose preferred CCT or power by slide switch. (Ignore this step if without the function)

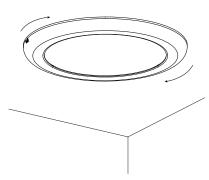
Step 5



Connect wires with L,N, and do insulation treatment.

Technical Helpline +44 (0)1924 893380

Step 6



Aim the groove at the installation bracket, rotate the lamp clockwise until it is firmly fixed, turn on.

British Electric Lamps Ltd

Unit A Foxbridge Way, Normanton Industrial Estate Normanton, West Yorkshire. WF6 1TN

T: +44 (0)1924 893380 F: +44 (0)1924 894320 E: sales@belllighting.co.uk



Installation Instructions: LED Converter 06840

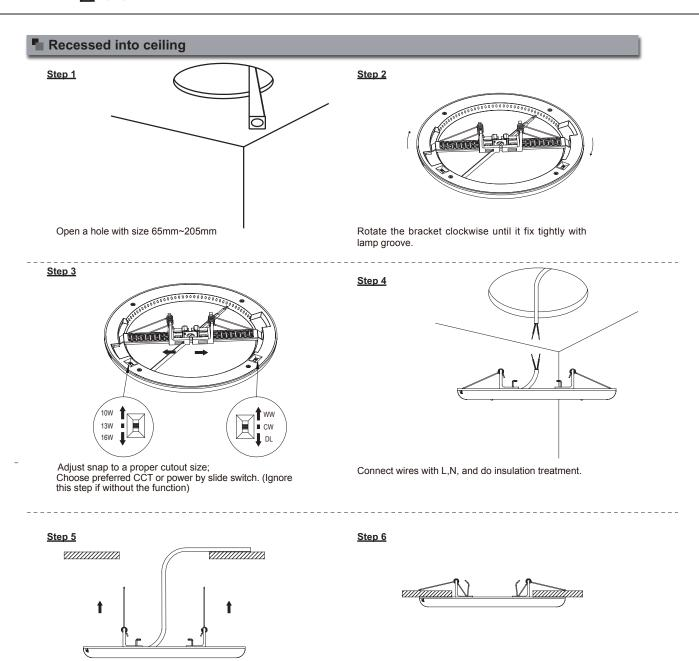
Important Information

We recommend that luminaires are installed by a qualified electrician ensuring the installation complies with current IEE wiring regulations BS7671:2018 & local building control.

- All tests should be carried out in accordance to EN 50172:2004.
- · BELL will not accept responsibility for any claims arising from a poor installation.

This product may contain substances that can be hazardous to the environment if not disposed of properly. Electrical and electronic equipment should never be disposed of with general household waste but must be separated for its correct treatment and recovery. Where possible recycle your packaging.





British Electric Lamps Ltd

Unit A Foxbridge Way, Normanton Industrial Estate Normanton, West Yorkshire. WF6 1TN

Make sure the lamp fixed tightly, turn on.

Hold back the spring clip then push the downlight into the hole.

Technical Helpline +44 (0)1924 893380